

YOUR ULTIMATE PERSONAL AIR PURIFIER **USER GUIDE**



Silicon Valley Air Expert



Customer Service : Support@AirdogUSA.com

Official Website : http://airdogusa.com/



Airdogpro

f

Scan QR code for more Video Instructions (Airdog Youtube channels)



(stand-alone version)



FitAir

Your Ultimate Personal Air Purifier

FitAir is a smart personal air system that improves your health by freeing your air of viruses, smoke, bacteria, allergens and other harmful microbes. By cleaning within 25 square feet of your personal space at a rate of 3x per hour, this personal shield helps to prevent everyday intake of harmful contaminants and allergens both indoor and outdoor. With the one-of-kind wearable solution, FitAir could be attached to your tote, baby stroller, car seat etc. It is an ideal travel companion for shared spaces and polluted areas.

High Volume Air Flow

High porous inlets with 290 ports, allowing maximum air flow of 130 L/min (average adult breathing capacity is 10-20 L/min). It offers continuous cleaning of 25 square feet of space surrounding you. There are three-level of air flow adjustments.

Long battery life

A full charge lasts up to 6 hours (Standard Version) /10 hours on max (Booster Version) of continuous operation. Different colored lights indicate remaining battery life.

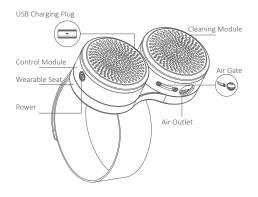


Easy USB Charging

Normal use while charging



COMPONENTS



PACKING LIST

FitAir Portable Air Purifier × 1

H13 HEPA Filter × 2

USB Charge Cable × 1

User Guide x 1

OPERATION INSTRUCTION

1. Basic Operation

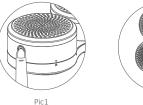
ON	: Short press to open (Default: low wind speed),(Pic1)
Fan Speed Switch	: Short press POWER button to adjust Three speeds: Low, Mid, High
OFF	: Long press to shut down
Battery	: The color of POWER light represents the battery capacity level
💿 Green	: High battery level
O Yellow	: Mid battery level
💿 Red	: Low battery level

2. Wearable Option

(Wearable solution is the default form)

The wearable solution is suitable for taking a baby out in a stroller, gardening, heavy work and other outdoor activities.

Put FitAir on your arm and tighten the velcro strap (Pic2).



Pic2

3

4

3. Stand-Alone Option

(The wearable form can be changed to the stand-alone form with the following 3 steps.)

1. Disconnect the cleaning module and the control module from the wearable seat by rotating counter-clockwise (Pic1).

2. Line up the "arrow signs" on the cleaning module and control module.

3. Finish the process by rotating clockwise (Pic2).

4. Mask Full Solution (optional)

1. You may use the mask we provide, or prepare a new mask by drawing a 3cm circle which is slightly smaller than the size of the air Inlet (Pic1). Cut out the circle that you draw with scissors.

2. Install the air inlet at the mask and connect with the soft tube (Pic2).

3. Install the air outlet of the soft tube at the air gate of FitAir (Pic3).

4. Adjust the length to your preference (Pic4).

5. Accessory pack* can be purchased separately.

* Accessory pack includes 1 long silicon tube, 1 short silicon tube, 1 connector piece, and 2 masks.

5. Filter Change

Best time for filter replacement:

Change the filter when the filter color changes to dark gray.

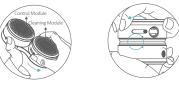
1. Open the cap of the cleaning module by rotating counterclockwise (Pic1).

- 2. Take out the dirty filter and put in a new one (Pic2).
- 3. Close the cap by rotating clockwise.
- 4. Yellow light blinks: need to change the filter.

Cleaning reset: long press power button for 5 seconds until unit is on.

5. Please charge it before first use and recharge it in time when power is low to avoid battery failure.

6. Filter replacement is available on Airdog official website:www.airdogusa.com.













Pic4

Mask Full Solution is optional.





Pic:

6

5

6. App Setup(optional)

*This is for standard battery version, the booster battery FitAir doesn't have APP/WIFI capablity.

Turn on the **Bluetooth** in device.

Keep the Bluetooth on when pairing with FitAir.



SPECIFICATION

 Model: JHB-18
 Input Power: 4.2W

 Input Voltage: 5V...*1
 Purification Efficiency: 97.8%

 Battery Life: 2~6h(Standard Version)/10h on max(Booster Version)*2

*2 DO NOT use 9v plug.

Battery Life depends on the fan speed you choose.

WARRANTY

The company warrants this product to the original purchaser to be free from defects in workmanship and materials under normal use and service (all except human matters) for 1 year from date of receiving.

Please contact our customer support via email Support@AirdogUSA.com for further assistance.

* This is a positive pressure mask. It helps add some protection to you from all kinds of pollutants outside of your breathing zone. However, if you are sick or known to carry any virus, using FitAir will not prevent you from spreading your sickness or viruses to others.

